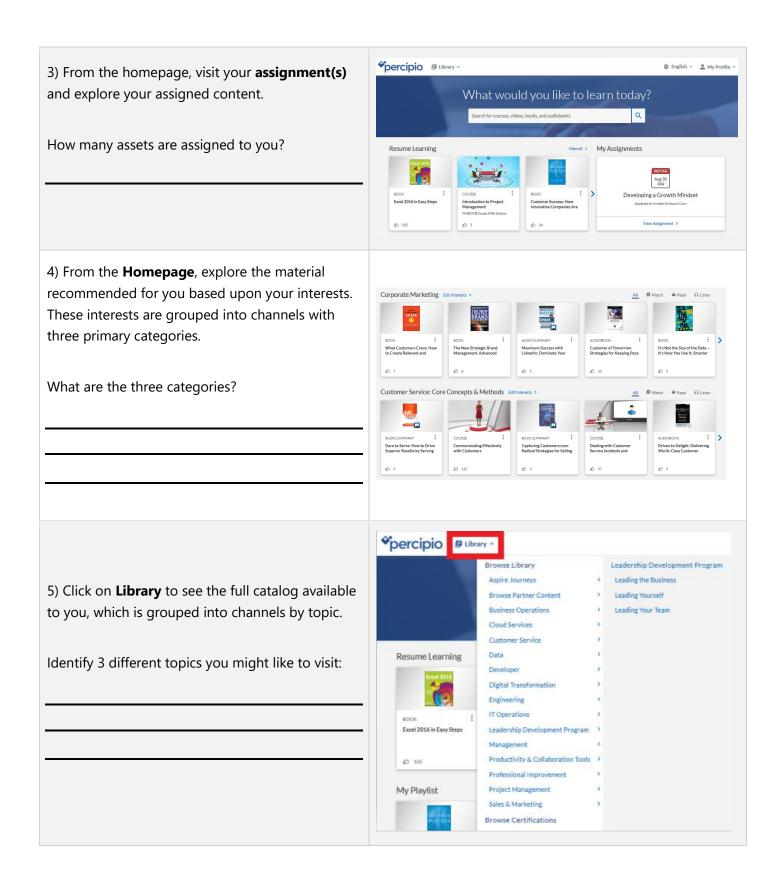
Introducing Skillsoft Percipio

Online learning at Valdosta State University has changed! We are excited to share with you Percipio, the easiest way to discover and engage with mission critical information you need to successfully develop your skills and perform your job!

 Go to MyVSU at www.valdosta.edu and log in. Percipio uses SSO (single sign on) credentials that enables you to have immediate access upon logging into MyVSU. From there, select Percipio from the Portals portion of the bottom-right side of the screen. *Note: you may have to first click on the View All button in order to find Percipio since it's likely not been added to your favorites. 	Valdosta state university Displayed by the state university Displayed by the state university Sign in with your organizational account username@valdosta.edu Password
2) Upon initial login, you will reach an Onboarding page, which is split into two screens. Select at least 3 interests that you would like to explore to personalize your homepage experience!	Personalize your learning! Only two simple steps. Please select your areas of interest. You can always edit your selections later. Aspire Journeys Browse Partner Content Business Operations Cloud Services Customer Service Data Developer Digital Transformation Engineering IT Operations Leadership Development Program Management Productivity & Collaboration Tools Professional Improvement Project Management Sales & Marketing

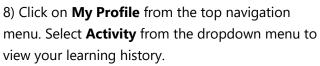


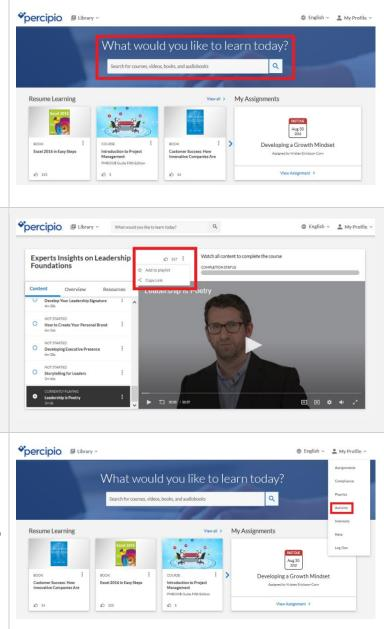




6) Using the Search , put in the search term	
"Leadership" and review the search results.	
How many results came back in each category?	
Watch	
Read	
Listen	
Practice	

7) From the search results, click on an asset that you would like to view later. When the asset launches, click on the three dots for more actions to **Add to Playlist**.





Thank you for participating! Please contact EOD with any questions at training@valdosta.edu.

